

# E9W602-

base number

Color Finish
Temperature Options

Lens

1.To build a product code in our configurator select the spe	ecify button o
the base model # product page	

2. To build a manual product code on this datasheet choose from the options listed below in blue font and add the suffix to the base model #

### **GENERAL**

	Series: One 2.0
	Brand: Platek
	Division: Exterior
	Mounting Type: Surface
	Mounting Location: Wall
	Subcategory: Wall Effect

Subcategory: Wall Effect
PHYSICAL
Shape: Cube
Length (mm): 150
Length (in): 5 1/8
Height (mm): 150
Depth (mm): 150
Height (in): $5\frac{7}{8}$
Depth (in): 5 $\frac{7}{8}$
Light Distribution: Direct
Weight (kg): 3.3
Weight (lbs): 7.3
Screws: No visible screws
Diffuser: Clear tempered glass / Diffused Sandblasted Glass

## Fixture Finish: BLK / WHI / GRY / COR / ANT / BRZ

Fixture Material: Aluminum Die Cast

## ELECTRICAL

Lamp Type: LED
Input Wattage (W): 17 / 9 / 25
Total Output Wattage (W): 15 / 8 / 23
Dimming: Non-Dimming / Phase Dimming (120vac Only)
Driver Included: Yes
Driver Location: Integrated
Driver Type: Constant Current - Universal
Driver Class: Class 2
Input Voltage (V): 120 - 277
Constant Current (MA): 1050 / 700 / 1050

### LED

Color Temperature (°K): 3000 / 4000

Upon Request: Remote: 0-10Vdc dimming

Max. Delivered Lumen (lm): 1055/1100 - 1420/1475 / 115/120 / 1170/1215

Nominal Lumen (lm): 1670/1735 / 135/140 / 1805/1875

CRI: >80 CRI

Lamp Life (hrs): 60000

## OPTICAL


Optic°: 1 Opening

### RATINGS AND CERTIFICATIONS

RATINGS AND CERTIFICATIONS
Certified By: Certified for North American Standards
IP rating: IP65
IK Rating: IK07
Bug Rating: B1 U0 G0
Upon Request: Higher Maximum Ambient Temperature

PROJECT	
TYPE	
SPECIFIER	
QUANTITY	
DATE	



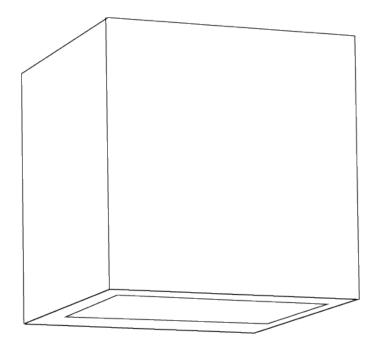






E9W602-

PROJECT
ГҮРЕ
SPECIFIER
QUANTITY
DATE







## E9W604-

base number

Temperature Options

1.To build a product code in our configurator select the specify button on the base model # product page

2. To build a manual product code on this datasheet choose from the options listed below in blue font and add the suffix to the base model #

### GENERAL

eries: One 2.0
rand: Platek
ivision: Exterior
Iounting Type: Surface
Iounting Location: Wall
ubcategory: Wall Effect

Subcategory: Wall Effect	
PHYSICAL	
Shape: Cube	
Length (mm): 150	
Length (in): 5 1/8	
Height (mm): 150	
Depth (mm): 150	
Height (in): $5\frac{7}{8}$	
Depth (in): 5 $\frac{7}{8}$	
Light Distribution: Direct	
Weight (kg): 3.3	
Weight (lbs): 7.3	
Screws: No visible screws	
Diffuser: Clear tempered glass	
Fixture Finish: BLK / WHI / GRY / COR / ANT / BRZ	

### ELECTRICAL

Fixture Material: Aluminum Die Cast

ELECTRICAL
Lamp Type: LED
Input Wattage (W): 9
Total Output Wattage (W): 8
Dimming: Non-Dimming / Phase Dimming (120vac Only)
Driver Included: Yes
Driver Location: Integrated
Driver Type: Constant Current - Universal
Driver Class: Class 2
Input Voltage (V): 120 - 277
Constant Current (MA): 700

## LED

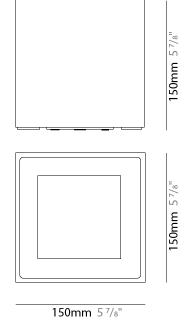
Color Temperature (°K): 2700 / 3000 / 4000	
Max. Delivered Lumen (lm): 115 - 120	
Nominal Lumen (lm): 135 -140	
CRI: >80 CRI	
Lamp Life (hrs): 60000	
OPTICAL	Т

OPTICAL	
Optic°: 1 Opening	
Beam Angle: 2	
RATINGS AND CERTIFICATIONS	
Certified By: Certified for North American Standards	

tified By: Certified for North American Standards	
ating: IP65	
ating: IK07	
Rating: B0 U0 G0	
on Request: Higher Maximum Ambient Temperature	

PROJECT	
ТҮРЕ	
SPECIFIER	
QUANTITY	
DATE	



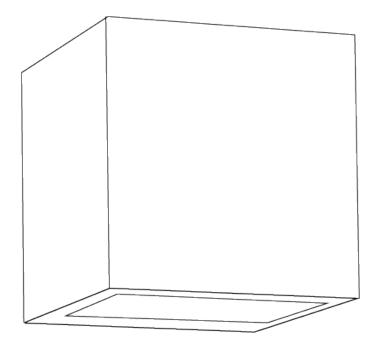






E9W604-

PROJECT		
TYPE		
SPECIFIER		
QUANTITY		
DATE		







## E9W607-

base number

Color	Finish
Temperature	Options

1.To build a product code in our configurator select the specify button on the base model # product page

2. To build a manual product code on this datasheet choose from the options listed below in blue font and add the suffix to the base model #

### GENERAL

Series: One 2.0
Brand: Platek
Division: Exterior
Mounting Type: Surface
Mounting Location: Wall
Subcategory: Wall Effect

Subcategory: Wall Effect
PHYSICAL
Shape: Cube
Length (mm): 150
Length (in): 5 1/8
Height (mm): 150
Depth (mm): 150
Height (in): $5\frac{7}{8}$
Depth (in): 5 $^{7}\!\!/_{8}$
Light Distribution: Direct
Weight (kg): 3.3
Weight (lbs): 7.3
Screws: No visible screws
Diffuser: Clear tempered glass
Fixture Finish: BLK / WHI / GRY / COR / ANT / BRZ
Fixture Material: Aluminum Die Cast

## ELECTRICAL

### LED

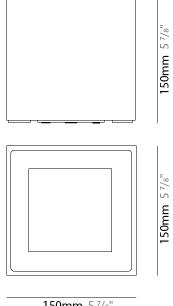
Color Temperature (°K): 2700 / 3000 / 4000	
Max. Delivered Lumen (lm): 1170 - 1215	
Nominal Lumen (lm): 1805 - 1875	
CRI: >80 CRI	
Lamp Life (hrs): 60000	

## OPTICAL

OI TICKE
Optic°: 1 Opening
Beam Angle: 2 / 50
RATINGS AND CERTIFICATIONS
Certified By: Certified for North American Standards
IP rating: IP65
IK Rating: IK07
Bug Rating: B1 U3 G0
Upon Request: Higher Maximum Ambient Temperature

PROJECT	
TYPE	
SPECIFIER	
QUANTITY	
DATE	












E9W607-

PROJECT		
TYPE		
SPECIFIER		
QUANTITY		
DATE		







# **ONE 2.0**

PROJECT		
TYPE		
SPECIFIER		
QUANTITY		
DATE		

### **Fixture Finish**













**Digital:** Not all screens are calibrated the same, and therefore, colors will appear differently between screens. **Physical:** When texture is involved, there will be variations in color, character and tone within a product series and between product families.





**ONE 2.0** 

	PROJECT
	ТҮРЕ
	SPECIFIER
	QUANTITY
	DATE
	QUANTITY

# **LEGEND**

		1			
<u></u>	floor-mounted	¥	pivotable	⊛	special LED (upon request) RGB, RGBW, tunable, gold+, meat+, art+, fashion+
7	wall and ceiling: recessed and surface mounted	C	rotating	0	warm dim / natural dimming LED
$\uparrow$	ceiling-mounted and wall-mounted	Œ	illuminate tilted	0	rechargeable battery powered
$\rightarrow$	wall-mounted	I	color of suspension cable		fixture with natural vivid LED (upon request)
Y	omni-directional light distribution	<b></b>	length of suspension cable	CRI	color rendering index
À	direct light distribution		reflector degree selection	(K)	color temperature
	direct/indirect light distribution	s s	super spot	LM	lumen (luminous flux)
Y	indirect light distribution	*	lens	₩)	efficacy (lumens per watt)
	asymmetric light distribution	8	lens pack	UGR	Unified Glare Rating (UGR) range from 5-40
Ā	aura light distribution	0	shine ring	*	marine grade (AISI 316 stainless steel)
R	round wall or ceiling cut-out	0	integrated shine ring with diffuser	30	walk on
Z)	square wall or ceiling cut-out		free individual colors 01-29	<b>②</b>	drive on
<b>€</b> €	the supplied jig specifies the cutout dimensions	Ĉ	individual colors: 00 (free of charge), 01-25 (extra charge)	DSC	Dark Sky Compliance
<b>□</b> **	minimum distance (meters) lamp - object	•	luminaire part to be colored (F1)	Ġ	Americans with Disabilities Act (less than 4" off the wall located between 27"-84" from floor)
$\hat{\pm}$	recessed depth		luminaire part to be colored (F2)		lamp protected against explosion
1	ceiling thickness in mm		luminaire part to be colored (F3)		blown glass using traditional methods by master glass blower
1	ceiling thickness selection		luminaire part to be colored (F4)	<b>●</b> ⑨	100
	dimmable DP (phase), DV (0-10V), DD (dali), DS (step-dim)		luminaire part to be colored (F5)		protection class I, protection insulation
<b>₩</b>	included or excluded LED driver/transformer/ control gear	•	color of 3-circuit adaptor		protection class II, protection insulation
8	separately switchable	$\odot$	indirect diffuser	. <b>(1)</b>	ETL Certified to UL and CSA Standards
<b>9</b>	sensor	O	direct diffuser	շ <b>(</b> Մ) սո	UL Certified to UL and CSA Standards
	remote control	(1)	ball-proof (upon request)	<b>(II</b> )	CSA Certified to UL and CSA Standards
J	available upon request	9	accessory	<b>(Z</b> )	Certified for North American Standards

# **IP RATING**

IP20	protected against ingress of solid bodies greater than 12.5mm (finger)
IP33	protected against ingress of solid bodies greater than 2.5mm protected against sprays of water up to 60 degrees from the vertical (rain)
IP40	protected against ingress of solid bodies greater than 1mm (wire) no protection against the ingress of moisture
IP43	protected against ingress of solid bodies greater than 1mm (wire) protected against sprays of water up to 60 degrees from the vertical (rain)
IP44	protected against ingress of solid bodies greater than 1mm (wire) protected against water splashed from all directions
IP54	protected against limited ingress of dust (wet rooms/covered outdoor areas) protected against water splashed from all directions
IP65	protected against ingress of dust protected against jets of water
IP66	protected against ingress of dust protected against powerful jets of water or heavy seas
IP67	protected against ingress of dust protected against immersion of water between 15cm - 1m for 30 minutes
IP68	protected against ingress of dust protected against immersion of water under pressure for long periods

# **IK RATING**

100000	2819904000 PA-24598000 DEVENOUS PARTIES O
IK02	protected against 0.2 joules impact (equivalent to 0.25kg mass dropped from 80mm above the surface)
<b>ІКОЗ</b>	protected against 0.35 joules impact (equivalent to 0.25kg mass dropped from 140mm above the surface)
IK04	protected against 0.5 joules impact (equivalent to 0.25kg mass dropped from 200mm above the surface)
IK05	protected against 0.7 joules impact (equivalent to 0.25kg mass dropped from 280mm above the surface)
1K06	protected against 1 joules impact (equivalent to 0.25kg mass dropped from 400mm above the surface)
IK07	protected against 2 joules impact (equivalent to 0.5kg mass dropped from 400mm above the surface)
IK08	protected against 5 joules impact (equivalent to 1.7kg mass dropped from 300mm above the surface)
IK09	protected against 10 joules impact (equivalent to 5.0kg mass dropped from 200mm above the surface)

protected against 20 joules impact (equivalent to 5.0kg mass dropped from 400mm above the surface)

protected against 0.14 joules impact (equivalent to 0.25kg mass dropped from 56mm above the surface)  $\,$